

ETA-Danmark A/S Göteborg Plads 1 DK-2150 Nordhavn Tel. +45 72 24 59 00 Fax +45 72 24 59 04 Internet www.etadanmark.dk Authorised and notified according to Article 29 of the Regulation (EU) No 305/2011 of the European Parliament and of the Council of 9 March 2011



European Technical Assessment ETA-16/0939 of 08/12/2016

I General Part

Technical Assessment Body issuing the ETA and designated according to Article 29 of the Regulation (EU) No 305/2011: ETA-Danmark A/S

Trade name of the construction product:

Sinto ST-PE Tecfi Polyester Resin styrene free - DGE01 bonded anchor

Product family to which the above construction product belongs:

Bonded anchor with anchor rod for use in non-cracked concrete. Sizes: M8-M10-M12-M16

Manufacturer:

Tecfi SpA Strada Statale Appia, Km. 193 IT-81050 Pastorano (CE) Tel. +39 823 88 33 38 Fax +39 823 88 32 60 Internet www.tecfi.it

Manufacturing plant:

Tecfi SpA Manufacturing Plant 3

This European Technical Assessment contains:

19 pages including 14 annexes which form an integral part of the document

This European Technical Assessment is issued in accordance with Regulation (EU) No 305/2011, on the basis of: Guideline for European Technical Approval (ETAG) No. 001 Metal Anchors for use in concrete, Part 5 – Bonded anchors, April 2013, used as European Assessment Document (EAD).

Translations of this European Technical Assessment in other languages shall fully correspond to the original issued document and should be identified as such.

Communication of this European Technical Assessment, including transmission by electronic means, shall be in full (except the confidential Annexes referred to above). However, partial reproduction may be made, with the written consent of the issuing Technical Assessment Body. Any partial reproduction has to be identified as such.

II SPECIFIC PART OF THE EUROPEAN TECHNICAL ASSESSMENT

1 Technical description of product and intended use

Technical description of the product

The Sinto ST-PE Tecfi Polyester Resin styrene free -DGE01 bonded anchor is a bonded anchor (injection type) consisting of an injection mortar cartridge equipped with a special mixing nozzle and threaded anchor rod of the sizes from M8 to M16 made of:

- galvanized carbon steel,
- stainless steel A4-70, A4-80 or high corrosion resistant stainless steel with hexagon nut and washer.

The threaded rod is placed into a drilled hole previously injected (using an applicator gun) with a mortar with a slow and slight twisting motion. The anchor rod is anchored by the bond between rod, mortar and concrete.

The threaded rod is available for all diameters with three type of tip end a one side 45° chamfer, a two sided 45° chamfer or a flat. The threaded rods are either delivered with the mortar cartridges or commercial standard threaded rods purchased separately. Each mortar cartridge is marked with the identifying mark of the producer and with the trade name. The mortar cartridges are available in different sizes.

The anchor in the range of M8 to M16 and the mortar cartridges corresponds to the drawings given in the Annex A1 to A4.

The characteristic material values, dimensions and tolerances of the anchors not indicated in Annexes shall correspond to the respective values laid down in the technical documentation¹ of this European Technical Assessment.

The anchors are intended to be used with embedment depth given in Annex A2, Table A1. For the installed anchor see Figure given in Annex A1. The intended use specifications of the product are detailed in the Annex B1.

2 Specification of the intended use in accordance with the applicable EAD

The performances given in Section 3 are only valid if the anchor is used in compliance with the specifications and conditions given in Annex B1 to B6.

The provisions made in this European Technical Assessment are based on an assumed intended working life of the anchor of 50 years.

The indications given on the working life cannot be interpreted as a guarantee given by the producer or Assessment Body, but are to be regarded only as a means for choosing the right products in relation to the expected economically reasonable working life of the works.

¹ The technical documentation of this European Technical Assessment is deposited at ETA-Danmark and, as far as relevant for the tasks of the Notified bodies involved in the attestation of conformity procedure, is handed over to the notified bodies.

3 Performance of the product and references to the methods used for its assessment

Regulation, these requirements need also to be complied with, when and where they apply.

3.1 Characteristics of product

Mechanical resistance and stability (BWR 1):

The essential characteristics are detailed in the Annex from C1 to C3.

Safety in case of fire (BWR 2):

The essential characteristics are detailed in the Annex C3.

Hygiene, health and the environment (BWR3):

The product does not contain/release dangerous substances specified in TR 034, dated March 2012.

Regarding the dangerous substances contained in this European Technical Assessment, there may be other requirements applicable to the products falling within its scope (e.g. transposed European legislation and national laws, regulations and administrative provisions). In order to meet the provisions of the Construction Products Regulation, these requirements need also to be complied with, when and where they apply.

Safety in use (BWR4):

For basic requirement Safety in use the same criteria are valid for Basic Requirement Mechanical resistance and stability (BR1).

Sustainable use of natural resources (BWR7)

No performance determined

Other Basic Requirements are not relevant.

3.2 Methods of assessment

The assessment of fitness of the anchor for the intended use in relation to the requirements for mechanical resistance and stability and safety in use in the sense of the Basic Requirements 1 and 4 has been made in accordance with the « Guideline for European Technical Assessment of Metal Anchors for use in Concrete », Part 1 « Anchors in general » and Part 5 « Bonded anchors », on the basis of Option 7.

In addition to the specific clauses relating to dangerous substances contained in this European technical Assessment, there may be other requirements applicable to the products falling within its scope (e.g. transposed European legislation and national laws, regulations and administrative provisions). In order to meet the provisions of the Construction Products

4 Attestation and verification of constancy of performance (AVCP)

4.1 AVCP system

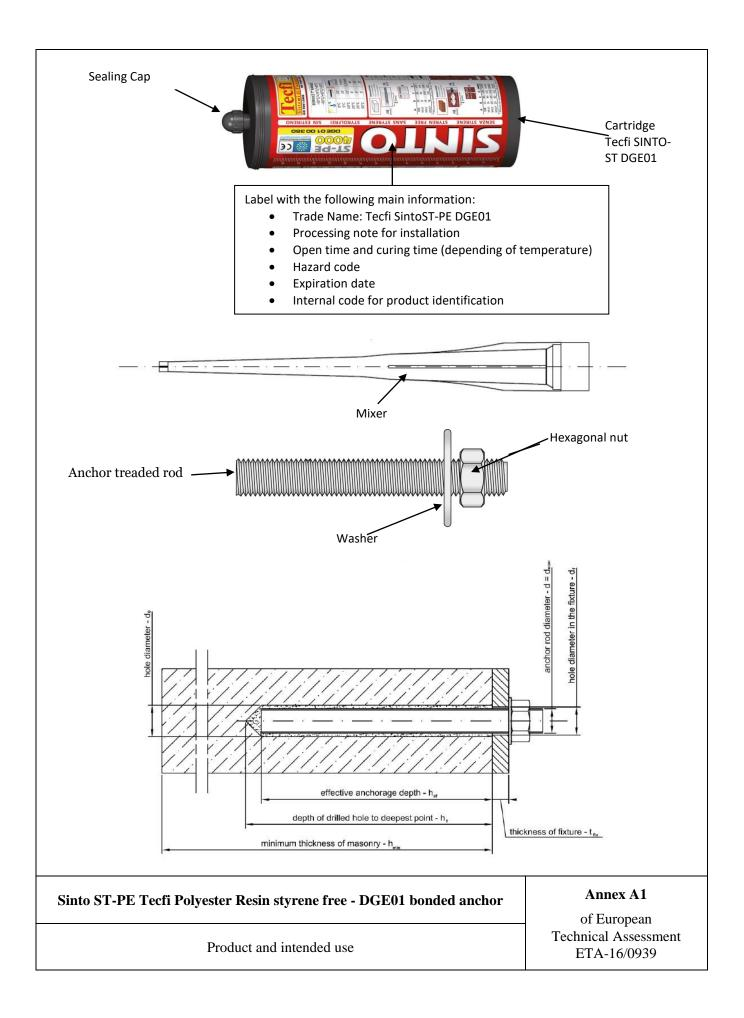
According to the decision 96/582/EC of the European Commission, the system(s) of assessment and verification of constancy of performance (see Annex V to Regulation (EU) No 305/2011) is 1.

5 Technical details necessary for the implementation of the AVCP system, as foreseen in the applicable EAD

Technical details necessary for the implementation of the AVCP system are laid down in the control plan deposited at ETA-Danmark prior to CE marking

Issued in Copenhagen on 2016-12-08 by

Thomas Bruun Manager, ETA-Danmark



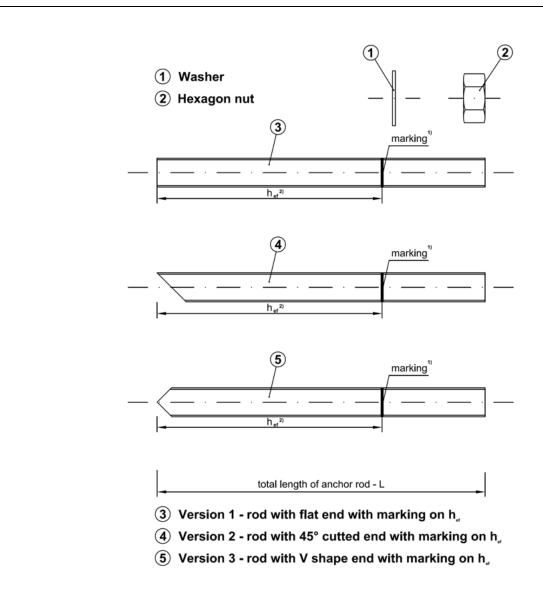


Table A1: Threaded rod dimensions

Size	d [mm]	h _{ef,min} [mm]	h _{ef,max} [mm]
M8	8	60	160
M10	10	70	200
M12	12	80	240
M16	16	100	320

- $^{1)}$ Marking according to clause 2.1.2. of ETAG 001-5
- ²⁾ Effective anchorage depths according to the range specified in Table A1.

Sinto ST-PE Tecfi Polyester Resin styrene free - DGE01 bonded anchor	Annex A2 of European
Threaded rod types and dimensions	Technical Assessment ETA-16/0939

Table A2: Threaded rod materials

	Designation				
Part	Steel: zinc plated ≥ 5 µm acc. to EN ISO 4042 hot dipped galvanized ≥ 45 µm EN ISO 10684	Stainless steel A4	High corrosion resistance stainless steel (HCR)		
Threaded rod	Steel property class from 4.8 to 8.8, acc. to EN ISO 898-1	Material 1.4401; 1.4404; 1.4578; 1.4571; 1.4439; 1.4362; 1.4062 acc. to EN 10088-1; property class 50, 70 or 80 acc. to EN ISO 3506-1	Material 1.4529 / 1.4565, acc. to EN 10088-1; property class 50, 70 or 80 acc. to EN ISO 3506-1		
Washer EN ISO 7089	Steel acc. to corresponding to threaded rod material	Material 1.4401; 1.4404; 1.4578; 1.4571; 1.4439; 1.4362; 1.4062 acc. to EN 10088-1; corresponding to threaded rod material	Material 1.4529 / 1.4565, acc. to EN 10088-1; corresponding to threaded rod material		
Hexagon nut	Steel, property class from 4 to 8 acc. to EN 898-2; corresponding to threaded rod material	Material 1.4401; 1.4404; 1.4578; 1.4571; 1.4439; 1.4362; 1.4062 acc. to EN 10088-1; property class 50, 70 or 80 acc. to EN ISO 3506-1	Material 1.4529 / 1.4565, acc. to EN 10088-1; property class 50, 70 or 80 acc. to EN ISO 3506-1		

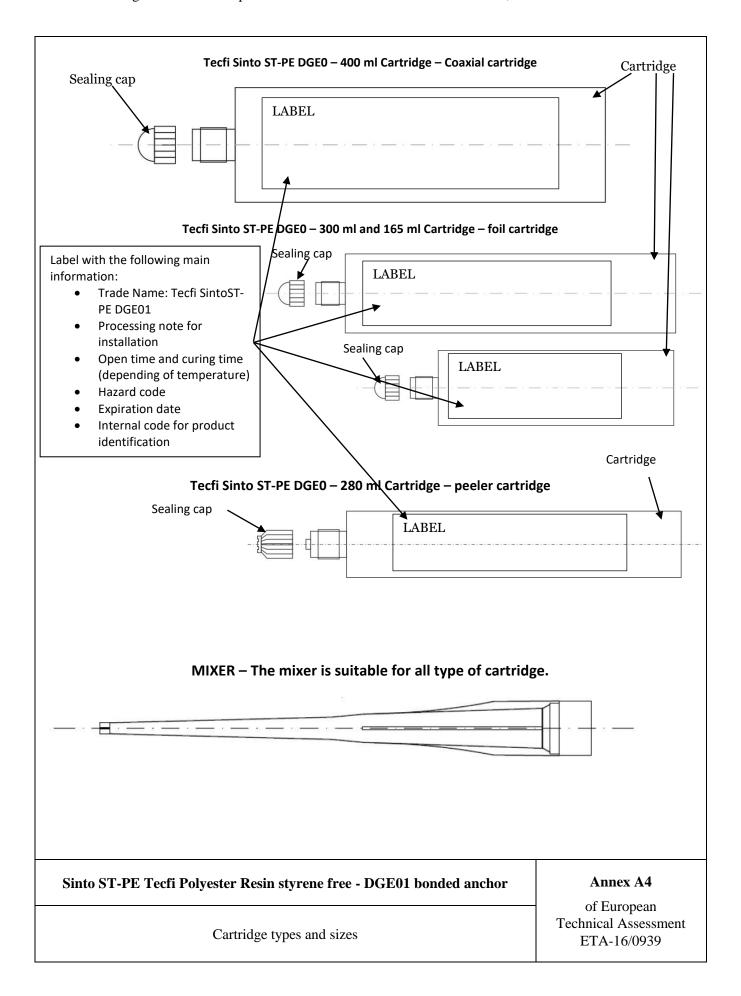
Commercial standard threaded rods with:

- material and mechanical properties according to Table A2,
- confirmation of material and mechanical properties by inspection certificate 3.1 according to EN-10204:2004,
- marking of the threaded rod with the embedment depth.

Table A3: Injection mortar

Product	Composition
Sinto ST-PE Tecfi Polyester Resin styrene free - DGE01 bonded anchor	Mortar resin styrene-free, hardener, filler
two components injection mortar	

Sinto ST-PE Tecfi Polyester Resin styrene free - DGE01 bonded anchor	Annex A3
Materials	of European Technical Assessment ETA-16/0939



Use:

The anchors are intended to be used for anchorages for which requirements for mechanical resistance and stability and safety in use in the sense of the Basic Requirements 1 and 4 of Regulation 305/2011 (EU) shall be fulfilled and failure of anchorages made with these products would compromise the stability of the works, cause risk to human life and/or lead to considerable economic consequences.

Anchors subject to:

- Static and quasi-static loads: sizes from M8 to M16.

Base materials:

- Reinforced or unreinforced normal weight concrete of strength class C20/25 at minimum to C50/60 at maximum according to EN 206-1.
- Non cracked concrete.

Temperature range:

The anchors may be used in the following temperature range:

a) -40° C to $+50^{\circ}$ C (max. short term temperature $+50^{\circ}$ C and max. long term temperature $+40^{\circ}$ C).

Use conditions (Environmental conditions):

- Elements made of galvanized steel may be used in structures subject to dry internal conditions only.
- Elements made of stainless steel may be used in structures subject to dry internal conditions and also in concrete subject to external atmospheric exposure (including industrial and marine environment) or exposure in permanently damp internal conditions if no particular aggressive conditions exist. Such particular aggressive conditions are e.g. permanent, alternating immersion in seawater or the splash zone of seawater, chloride atmosphere of indoor swimming pools or atmosphere with extreme chemical pollution (e.g. in desulphurization plants or road tunnels where de-icing materials are used).
- Elements made of high corrosion resistant steel may be used in structures subject to dry internal conditions and also in concrete subject to external atmospheric exposure or exposure in permanently damp internal conditions or in other particular aggressive conditions. Such particular aggressive conditions are e.g. permanent, alternating immersion in seawater or the splash zone of seawater, chloride atmosphere of indoor swimming pools or atmosphere with chemical pollution (e.g. in desulphurization plants or road tunnels where de-icing materials are used).

Installation:

The anchors may be installed in:

- Dry or wet concrete (use category 1): sizes from M8 to M16.
- All the diameters may be used overhead: sizes from M8 to M16.
- The anchor is suitable for hammer drilled holes: sizes from M8 to M16.

Proposed design methods:

- Static and quasi-static load: EOTA Technical Report TR029 or CEN/TS 1992-4:2009.

Sinto ST-PE Tecfi Polyester Resin styrene free - DGE01 bonded anchor	Annex B1 of European	
Intended use - Specification	Technical Assessment ETA-16/0939	

Table B1: Installation data

Size		M8	M10	M12	M16	
Nominal drilling diameter	d ₀ [mm]	10	12	14	18	
Maximum diameter hole in the fixture	d _{fix} [mm]	9	12	14	18	
Embadment denth	$h_{\text{ef,min}}[mm]$	60	70	80	100	
Embedment depth	$h_{\text{ef},max}\left[mm\right]$	160	200	240	320	
Depth of the drilling hole	h ₁ [mm]	h _{ef} + 5 mm				
Minimum thickness of the slab	h _{min} [mm]	$h_{ef}+30~mm;\geq 100~mm \qquad \qquad h_{ef}+2d_0$			$h_{\rm ef} + 2d_0 \\$	
Torque moment	$T_{inst}\left[Nm\right]$	10 20 40 80			80	
Thickness to be fixed	t _{fix,min} [mm]	>0				
Thickness to be fixed	t _{fix,max} [mm]	< 1500				
Minimum spacing	S _{min} [mm]	40	40	40	50	
Minimum edge distance	C _{min} [mm]	40	40	40	50	

Table B2: Minimum curing time 1)

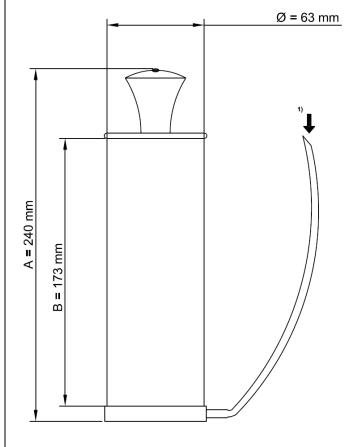
Concrete temperature	Processing time	Minimum curing time ³⁾
0°C ²⁾	25 min	180 min
5°C ²⁾	15 min	120 min
10°C	12 min	90 min
15°C	8 min	60 min
20°C	6 min	45 min
25°C	4 min	30 min
30°C	3 min	20 min

the minimum time from the end of the mixing to the time when the anchor may be torque or loaded (whichever is longer). minimum resin temperature recommended, for injection between 5° C and 0° C, equal to 10° C. minimum curing time for dry and wet conditions.

Sinto ST-PE Tecfi Polyester Resin styrene free - DGE01 bonded anchor	Annex B2
Intended use – Installation data	of European Technical Assessment ETA-16/0939

²⁾

Manual blower pump: nominal dimensions



It is possible to use the mixer extension with the manual blower pump.

However it is possible to blow the hole using the mechanical air system (compressed air) also with the mixer estension



Suitable min pressure 6 bar at 6 m³/h Oil-free compressed air Recommended air gun with an orifice opening of minimum 3.5 mm in diameter

1) Position to Insert the mixer extension

Mixer extension (from 380 mm to 1000 mm) with nominal diameter equal to 8 mm

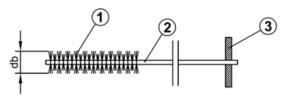
Sinto ST-PE Tecfi Polyester Resin styrene free - DGE01 bonded anchor

Cleaning tools (1)

Annex B3

of European Technical Assessment ETA-16/0939

Standard brush

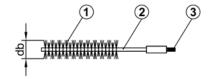


- 1 Steel bristles
- 2 Steel stem
- (3) Wood handle

Table B3: Standard brush diameter

Threaded	rod diameter - d		М8	M10	M12	M16
$\mathbf{d_0}$	Nominal drill hole	[mm]	10	12	14	18
d _b	Brush diameter	[mm]	12	14	16	20

Special brush



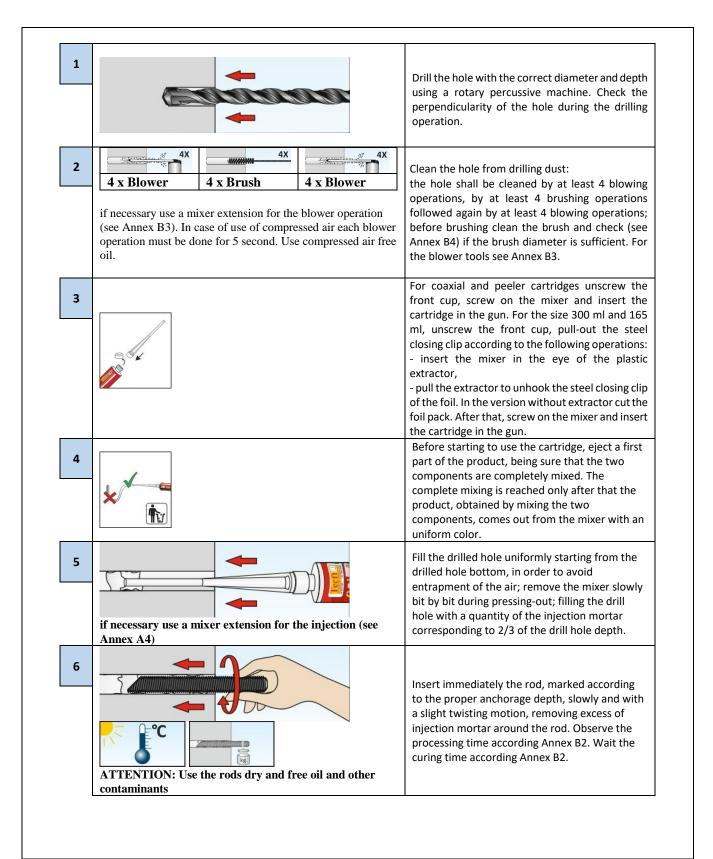
- 1 Steel bristles
- 2 Steel stem
- 3 Threaded connection for drilling tool extension
- 4 Extension special brush
- 5 Drilling tool connection (SDS connection)



Table B4: Special brush diameter (mechanical brush)

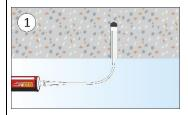
Threaded 1	od diameter - d		М8	M10	M12	M16
\mathbf{d}_0	Nominal drill hole	[mm]	10	12	14	18
dь	Brush diameter	[mm]	12	14	16	20

Sinto ST-PE Tecfi Polyester Resin styrene free - DGE01 bonded anchor	Annex B4
Cleaning tools (2)	of European Technical Assessment ETA-16/0939

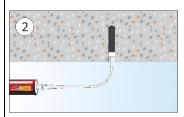


Sinto ST-PE Tecfi Polyester Resin styrene free - DGE01 bonded anchor of European Technical Assessment ETA-16/0939

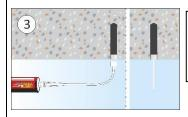
For overhead installation follow the standard procedure detailed in Annex B5 up to point 4. Put the mixer extension (cut the proper length) on the mixer and follow the below procedure:



1 – Start injection: Inject from the bottom of the hole using the proper pneumatic-pump. Hold this position during the injection phase.



2 – Injection phase: inject the product about 2/3 of the hole depth. During the injection hold this position to assure the correct



3 – End injection: remove the injection plug. Insert immediately the rod (turn the rod during the insertion).



4 – End installation: to avoid the slipping of the rod during the open time of the product (due to the rod own weight) use a temporary interlocking element (e.g. wedge of wood)

Observe the open time and wait the curing time according to Annex B2.

Sinto ST-PE Tecfi Polyester Resin styrene free - DGE01 bonded anchor

Overhead application

Annex B6

of European Technical Assessment ETA-16/0939

Table C1: Characteristic values for tension and shear load in non cracked concrete.

ESSENTIAL CHARA Installation parameters d [mm] do [mm] dfix [mm] h1 [mm] hmin [mm] Tinst [Nm]		M8 8 10 9 he 10		M12 12 14 14 5 mm	M16 16 18			
d [mm] do [mm] do [mm] dfix [mm] h1 [mm] hmin [mm] Tinst [Nm]		8 10 9	10 12 12 h _{ef} + :	12 14 14	16 18			
do [mm] d _{fix} [mm] h ₁ [mm] h _{min} [mm] T _{inst} [Nm]	Min	10 9	12 12 hef + 5	14 14	18			
dfix [mm] h1 [mm] hmin [mm] Tinst [Nm]	Min	9 h _e	12 h _{ef} + 5	14	_			
h ₁ [mm] h _{min} [mm] T _{inst} [Nm] t _{fix} [mm]	Min	h _e	h _{ef} + :	= :	1.0			
$egin{aligned} & h_{min} \ [mm] \ & T_{inst} \ [Nm] \ & t_{fix} \ [mm] \end{aligned}$	Min			5 mm	18			
Γ _{inst} [Nm] t _{fix} [mm]	Min		$_{\rm f} + 30 \; {\rm mm}; \ge 100 \; {\rm mr}$		h _{ef} + 5 mm			
t _{fix} [mm]	Min	10		$h_{ef} + 30 \text{ mm}; \ge 100 \text{ mm}$				
	Min		20	40	80			
			>					
C . [mm]	Max		≤ 150		,			
S _{min} [mm]		40	40	40	50			
C _{min} [mm]		40	40	40	50			
$\gamma_2 = \gamma_{inst}$ [-] Category 1 –	for tensile and shear load		1,0	00				
Characteristic resistan	ce for tension load	M8	M10	M12	M16			
Steel failure 1)								
N _{Rk,s} [kN]		Characteristic resis	ance according to th	e design method spe	cified in Annex B			
Concrete cone failure								
N _{Rk,c} [kN]		Characteristic resis	ance according to th	e design method spe	cified in Annex B			
Combined pullout and	concrete cone failure							
τ _{Rk,ucr} [N/mm ²] concrete	C20/25	40	40	4.4				
Temperature range $-40^{\circ}\text{C}/+50^{\circ}\text{C}$ (T _{mlp} = $+40^{\circ}\text{C}$)		12	12	11	9			
ψ _{c,ucr} C30/37 [-]	•	1	1,0	04	•			
ψ _{c,ucr} C40/50 [-]		1,07						
ψ _{c,ucr} C50/60 [-]		1,09						
Splitting failure			,					
<u>, , , , , , , , , , , , , , , , , , , </u>	for $h = h_{min}$	$S_{cr,sp} = 4 h_{ef}$						
$S_{cr,sp} [mm] \hspace{1cm} if \hspace{1cm} h_{min} \hspace{1cm} \leq \hspace{1cm} h \hspace{1cm} < \hspace{1cm} 2 \hspace{1cm} h_{ef}$		$S_{cr,sp}$ = interpolated value						
	if $h \ge 2 h_{ef}$	$S_{cr,sp} = S_{cr,Np} = 20 d (\tau_{Rk,ucr}/7,5)^{0.5} \le 3 h_{ef}$						
C _{cr,sp} [mm]		0,5 S _{cr,sp}						
Resistance for shear load		M8	M10	M12	M16			
Steel failure without le	ver arm 1)							
V _{Rk,s} [kN]		Characteristic resist	ance according to th	e design method spe	cified in Annex B			
Steel failure with lever	arm 1)							
$M^{0}_{Rk,s}$ [kN]		Characteristic resist	ance according to th	e design method spe	cified in Annex B			
Concrete pry-out failu	re							
$k = k_3[-]$		2						
Concrete edge failure		•						

¹⁾Note: Steel property class according to Annex A3 Table A2.

Sinto ST-PE Tecfi Polyester Resin styrene free - DGE01 bonded anchor	Annex C1 of European
Performance for static and quasi-static loads: Resistances	Technical Assessment ETA-16/0939

Table C2: Displacements under service loads (static and quasi static) in non cracked concrete.

HARMONIZED TECHNICAL SPECIFICATION: ETAG 001 PART 5				
ESSENTIAL CHARACTERISTICS	PERFORMANCE			
Displacement under service load Tensile load	М8	M10	M12	M16
F _{unc} [kN] for concrete from C20/25 to C50/60	9,5	13,8	16,9	23,6
δ _{N0,unc} [mm]	0,30	0,30	0,35	0,35
δ _{N∞,unc} [mm]	0,73			
Displacement under service load Shear load	М8	M10	M12	M16
F _{unc} [kN] for concrete from C20/25 to C50/60	10,5	16,6	24,1	44,8
δ _{V0,unc} [mm]	2,00	2,00	2,00	2,00
δ _{V∞,unc} [mm]	3,00			

Note: Design method according to Annex B1.

Sinto ST-PE Tecfi Polyester Resin styrene free - DGE01 bonded anchor	Annex C2 of European	
Performance for static and quasi-static loads: Displacements	Technical Assessment ETA-16/0939	

Table C3: Resistance to fire

HARMONIZED TECHNICAL SPECIFICATION: ETAG 001 PART 1 PARAGRAPH 5.2.2 AND TECHNICAL REPORT TR020		
ESSENTIAL CHARACTERISTICS	PERFORMANCE	
Resistance to fire	NPA	

Table C4: Reaction to fire

HARMONIZED TECHNICAL SPECIFICATION: ETAG 001 PART 1 PARAGRAPH 5.2.1			
ESSENTIAL CHARACTERISTICS	HARACTERISTICS PERFORMANCE		
Reaction to fire	In the final application the thickness of the mortar layer is about 1 to 2 mm and most of the mortar is material classified class A1 according to EC Decision 96/603/EC. Therefore it may be assumed that the bonding material (synthetic mortar or a mixture of synthetic mortar and cementitious mortar) in connection with the metal anchor in the end use application do not make any contribution to fire growth or to the fully developed fire and they have no influence to the smoke hazard.		

Sinto ST-PE Tecfi Polyester Resin styrene free - DGE01 bonded anchor	Annex C3 of European
Performance for exposure to fire	Technical Assessment ETA-16/0939

Table C5: Terminology and symbols

d	Diameter of anchor bolt or thread diameter
d ₀	Drill hole diameter
d ₀	Diameter of clearance hole in the fixture
h _{ef}	Effective anchorage depth
h ₁	Depth of the drilling hole
h _{min}	Minimum thickness of concrete member
T _{inst}	Torque moment to installation
t _{fix}	Thickness to be fixed
Smin	Minimum allowable spacing
C _{min}	Minimum allowable edge distance
S _{cr,sp}	Spacing for ensuring the transmission of the characteristic tensile resistance of a single anchor without spacing and edge effects in case of splitting failure
$C_{cr,sp}$	Edge distance for ensuring the transmission of the characteristic tensile resistance of a single anchor without spacing and edge effects in case of splitting failure
$N_{Rk,s}$	Characteristic tension resistance for steel failure
$N_{Rk,c}$	Characteristic tension resistance for concrete cone failure
$V_{Rk,s}$	Characteristic shear resistance for steel failure without lever arm
$M^0_{Rk,s}$	Characteristic shear resistance for steel failure with lever arm
$V_{Rk,c}$	Characteristic shear resistance for concrete edge failure
$\tau_{ m Rk.ucr}$	Characteristic bond resistance in un-cracked concrete class C20/25
$\gamma_2 = \gamma_{inst}$	Partial safety factors for installation
Ψ _{c.ucr}	Increasing factor for un-cracked concrete
$k = k_3$	Factor for concrete pry-out failure
F	Service load in un-cracked (ucr) or cracked concrete (cr) in tensile or shear load
δ_0	Short term displacement under service load in un-cracked (uncr) or cracked concrete (cr) for tensile (N) or shear load (V)
δ_{∞}	Long term displacement under service load in un-cracked (uncr) or cracked concrete (cr) for tensile (N) or shear load (V)
NPD	No declared performance

Sinto ST-PE Tecfi Polyester Resin styrene free - DGE01 bonded anchor	Annex C4 of European	
Terminology and symbols	Technical Assessment ETA-16/0939	